

Figure 1. Taxi service revenues for companies operating in Denver metro area and El Paso County. Source: Source: annual reports filed with the Public Utilities Commission.

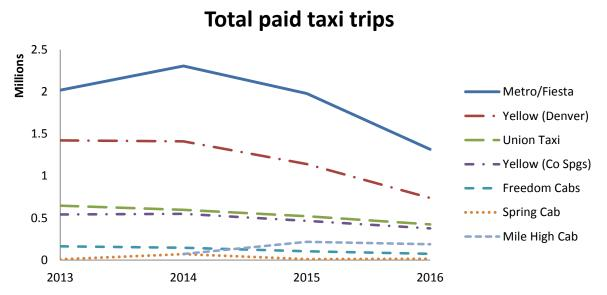
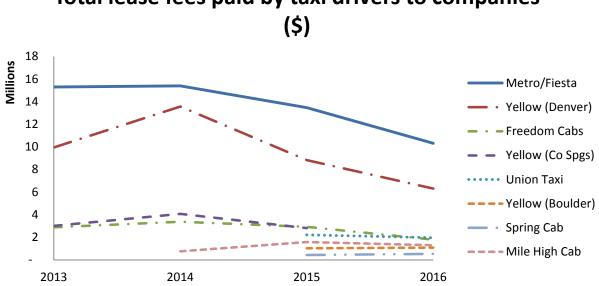
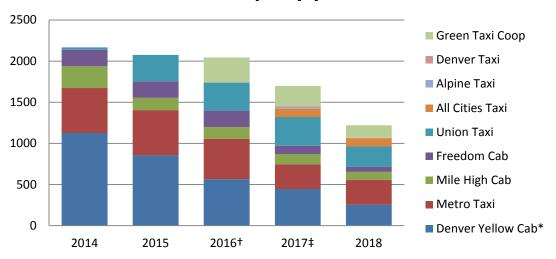


Figure 2. Taxi paid trips for companies operating in Denver metro area and El Paso County. Includes flat-rate trips to/from DIA. Source: annual reports filed with the Public Utilities Commission.



Total lease fees paid by taxi drivers to companies

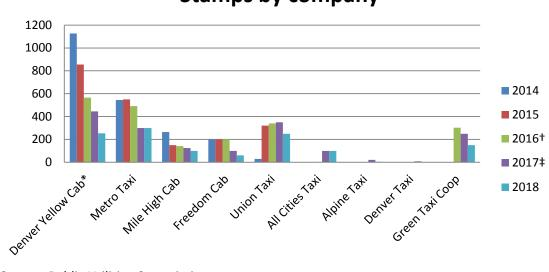
Figure 3. Total lease fees paid by taxi drivers to companies for companies operating in Denver metro area and El Paso County. Source: annual reports filed with the Public Utilities Commission.



Stamps by year

Source: Public Utilities Commission

- * Stamps purchased by Denver Yellow include stamps for Boulder Taxi and SuperShuttle
- + In 2016 the charge per stamp increased from \$5 to \$35
- ‡ In 2017 the charge per stamp increased from \$35 to \$45



Stamps by company

Source: Public Utilities Commission

- * Stamps purchased by Denver Yellow include stamps for Boulder Taxi and SuperShuttle
- + In 2016 the charge per stamp increased from \$5 to \$35
- ‡ In 2017 the charge per stamp increased from \$35 to \$45

Number of Certificates/Permits issued in the fiscal year

Certificate/Permit Type	FY12-	FY13-	FY14	FY15-	FY16-	*FY17-
	13	14	-15	16	17	18
Common Carrier (taxi/shuttle/sightseeing)	22	18	27	30	26	24
Contract Carrier	29	37	23	84	22	4
Limited Regulation Luxury Limousine (LL)	232	436	284	250	124	87
Limited Regulation Medicaid Client Transport (MCT)	0	0	0	0	59	78
Limited Regulation Children's Activity Bus (CAB)	2	2	1	12	10	8
Limited Regulation Charter Scenic Bus (CSB)	2	5	8	6	5	2
Limited Regulation Off-Road Scenic Charter (ORC)	6	4	1	4	2	3
Limited Regulation Fire Crew Transport (FCT)	0	0	0	0	0	0
Transportation Network Company (TNC)	0	0	2	0	1	1

*FY17-18 = July 1, 2017 – May 17, 2018

Number of Certificates/Permits renewed and issued in the fiscal year

FY12-	FY13-	FY14	FY15-	FY16-	*FY17-
13	14	-15	16	17	18
0	0	0	0	0	0
0	0	0	0	0	0
49	80	87	55	686	722
0	0	0	0	0	30
0	0	1	0	7	9
4	2	6	4	17	30
14	11	13	12	16	20
0	0	0	0	0	0
0	0	0	2	2	2
	13 0 0 0 49 0 0 4 14 0	13 14 0 0 0 0 49 80 0 0 0 0 49 2 14 11 0 0	13 14 -15 0 0 0 0 0 0 49 80 87 0 0 0 0 0 1 4 2 6 14 11 13 0 0 0	13 14 -15 16 0 0 0 0 0 0 0 0 49 80 87 55 0 0 0 0 0 0 1 0 4 2 6 4 14 11 13 12 0 0 0 0 0	13 14 -15 16 17 0 0 0 0 0 0 0 0 0 0 0 0 49 80 87 55 686 0 0 0 0 0 0 0 1 0 7 4 2 6 4 17 14 11 13 12 16 0 0 0 0 0 0

*FY17-18 = July 1, 2017 – May 17, 2018

Number of Active Certificates/Permits as of May 17, 2018

Certificate/Permit Type	
Common Carrier (taxi/shuttle/sightseeing)	168
Contract Carrier	103
Limited Regulation Luxury Limousine	677
Limited Regulation Medicaid Client Transport	104
Limited Regulation Children's Activity Bus	17
Limited Regulation Charter Scenic Bus	30
Limited Regulation Off-Road Scenic Charter	21
Limited Regulation Fire Crew Transport	0
Transportation Network Company (TNC)	3

	2013	2014	2015	2016	2017
Stamps Purchased	6859	7462	6464	6836	5985

* Stamps purchased is an approximation of vehicles operated.

** Stamps include CSB, CAB, Common Carrier, Contract Carrier, LL, MCT, ORC

Attachment A Decision No. R18-0968 Proceeding No. 17R-0796TR Page 6 of 14

Exhibit 2 - Staff - 17R-0796TR

2014-2017 Vehicle Waivers

2014	# Vehicles	# Proceedings	2015	# Vehicles	# Proceedings	2016	# Vehicles	# Proceedings	2017	# Vehicles	# Proceedings
6213(a)	12	12	6213(a)	7	5	6213(a)	25	25	6213(a)	13	13
Denied	2	2	Denied	5	3	Denied	7	7	Denied	6	6
Granted	10	10	Granted	2	2	Granted	18	18	Grantec	1 4	4
6254(b)	16	16	6254(b)	27	27	6254(b)	7	7	Withdra	awn 3	3
Denied	1	1	Granted	24	24	Granted	7	7	6213(b)	1	1
Granted	6	6	Withdrawn	3	3	6255(b)	199	35	Denied	1	1
Withdrawn	9	9	6255(b)	368	87	Denied	3	3	6255(b)	133	28
6255(b)	368	74	Denied	3	3	Dismissed	2	2	Denied	6	6
Denied	2	2	Granted	356	82	Granted	192	28	Granted	1 126	21
Granted	365	71	Withdrawn	9	2	Withdrawn	2	2	Withdra	awn 1	1
Withdrawn	1	1	6305(b)	26	26	6305(a)	1	1	6305(b)	35	35
6305(b)	51	49	Denied	9	9	Granted	1	1	Denied	5	5
Denied	20	20	Granted	15	15	6305(b)	25	24	Granted	I 30	30
Granted	30	28	Withdrawn	2	2	Denied	7	7	6308(a)	(II) 6	6
Withdrawn	1	1	6308(a)(II)	10	10	Granted	17	16	Denied	3	3
6308(a)(II)	8	8	Denied	9	9	Withdrawn	1	1	Granted	3	3
Denied	4	4	Granted	1	1	6308(a)(II)	34	17			
Granted	3	3	6304	1	1	Denied	29	12			
Withdrawn	1	1	Granted	1	1	Granted	4	4			
						Withdrawn	1	1			
2014 Total	455	159	2015 Total	439	156	2016 Total	291	109	2017	Fotal 188	83
Granted	414	118	Granted	399	125	Granted	239	74	Granted	163	58
Denied	29	29	Denied	26	24	Denied	48	31	Denied	21	21
Withdrawn	12	12	Withdrawn	14	7	Withdrawn	4	4	Withdra	awn 4	4

There are 163 vehicles that have waivers still in effect as of 03.26.2018	
There are 105 venicies that have warvers still in cheet as 01 05.20.2010	

- 14 6213(a) Age of Vehicle Small counties taxi companies
- 1 6254(b) Age of Vehicle Mid-sized counties taxi companies
- 110 6255(b) Age of Vehicle 8 metro area counties taxi companies
- 31 6305(b) Age of Vehicle luxury limousine companies
- 7 6308(a)(II) Type of Vehicle luxury limousine companies

14-17 Total	1373	507
Granted	1215	375
Denied	124	105
Withdrawn	34	27

Number of AL and Tariff proceedings and those that appeared before the Commissioners.

Year	No. of AL Proceedings Filed	No. of AL Proceedings on Agenda*
2017	94	56
2016	122	48
2015	90	27
2014	93	23
2013	102	35

*This number is approximate.

Attachment A Decision No. R18-0968 Proceeding No. 17R-0796TR Page 8 of 14

Civil Penalty Statistics

Fiscal Year	FY12-13	FY13-14	FY14-15	FY15-16	FY16-17	FY17-
						18(YTD)
CPANS Issued	111	191	57	18	81	121
CPAN Issuance Amount	\$350,350	\$5,909,847	\$225,833	\$116,421	\$197,455	\$11,640,810

Motor carrier and vehicle inspection statistics

Fiscal Year	FY12-13	FY13-14	FY14-15	FY15-	FY16-	FY17-
				16	17	18(YTD)
Motor Vehicle Safety Inspections	1033	1556	1252	821	550	568
Safety & Compliance Reviews	244	445	337	189	114	171

Civil Penalties Notices Issued to Regulated Carriers

ount of Short Description	Column Labels 2013	2014 2	2015	2016	2017 G	and Total
HG	48		1	6	19	7
Binding Arbitration - Failure of mover to offer to shipper	1			-	_	
Charging more than 110% of estimate	4				1	
Consumer Advisement	16					1
Contract for Services Missing Items	13				1	1
Failed to provide contract prior to commencement	2		1		2	
HHG advertising in a name other than on permit	1					
Mover failed to deliver HHG					1	
No HHG Permit	11			6	14	3
L	10	1	11	4	2	2
Charter Order on demand	1					
Limited Regulation - Offering service or operating	3	1				
LL - Age of Motor Vehicle			7			
LL - charter order upon request	1					
LL - Prearranged Basis			4			
LL - Vehicle Markings - Exterior Graphics				1	1	
LL Vehicle Markings				2	1	
Luxury Limousine Stationing - hotel or motel	3			1		
Luxury Limousine Stationing - passenger pickup point	1					
Stationing without Charter Order	1					
Records	206	18	28	42	91	38
Accurate Time Records	31		3	1	20	5
Driver - Record of Violations	5		1			
Driver Investigation History File	1				1	
Driver Qualification File	2				1	
Driver Vehicle Inspection Report	12		4		9	2
Driver's Rights	11		1		2	1
Driver's safety performance history	7		3		8	1
Drug and Alcohol	1				2	
DVCR Corrections			2			
Failure to maintain records for three years	1				1	
Fraudulent or fasle statement or records	3					
Incomplete Employment Application	7				1	
Insurance: maintain and file	4		12	1	3	2
MVR Annual Review	7		1		2	1
MVR every 12 months	2				1	
MVR record from last three years					1	
MVR record in driver qualification file	1					
No Cargo On File	2					
No GL on File	2			1	1	
No periodic Inspection	16			3		
	17				2	
					1	
No Periodic Inspection documentation on vehicle					-	
No Periodic Inspection documentation on vehicle No Vaild DL					1	
No Periodic Inspection documentation on vehicle No Vaild DL No Valid DL	9				1	
No Periodic Inspection documentation on vehicle No Vaild DL No Valid DL No Vehicle Liability Insurance	9				1	
No Periodic Inspection documentation on vehicle No Vaild DL No Valid DL No Vehicle Liability Insurance No Vehicle Liability Insurance on file	4				1	
No Periodic Inspection documentation on vehicle No Vaild DL No Valid DL No Vehicle Liability Insurance No Vehicle Liability Insurance on file Permitting a driver to drive no list of violations last 12 m	4 2				1	
No Periodic Inspection documentation on vehicle No Vaild DL No Valid DL No Vehicle Liability Insurance No Vehicle Liability Insurance on file	4	1	1	1	1	

Attachment A Decision No. R18-0968 Proceeding No. 17R-0796TR						
Page 10 of 14						
Records upon request - two days	33	17		34	29	113
Vehicle Maintenance Records	9			1	3	13
Vehicle Stamp					2	2
Safety	103		22	21	70	216
16 Hour Rule	2				2	4
80 Hour Rule					23	23
Advertising in a name other than which authority/permit held	2				_	2
Driver Fingerprint Qualification Status Expired				1	8	9
Failure to submit Fingerprints	38		18	17	9	82
Falsifying Records	_				4	4
Fingerprint Based Criminal History Check	5				8	13
Fraudulent or fasle statement or records	07				2	2
No Medical Card	27 25			C	2 7	29 34
Not Medically Qualified OOS Driver	25		2	2	/	34 2
Tires - body ply or belt exposed	1		Z			2
Tires - non-steering - tread depth	1				1	1
Tires - steering - tread depth	1				1	2
Ungualified Driver - Commercial Driver's License				1	1	1
Ungualified Driver - physical gualification	2		2	I	2	6
Unqualified driver- No CDL or improper class or endorsement	-		-		1	1
Service	52	16	15	16	16	115
Advertising in a name other than which authority/permit held					4	4
Advertising w/o Permit					1	1
Common - Offering service or operating	20	2	14	1		37
Contract - Offering service or operating	10					10
Driver Courtesy	2					2
Operating an OOS Vehicle					1	1
Operating w/o Permit	1					1
Permitting a driver to drive no list of violations last 12 m	_				1	1
Refusal of Service	9	1				10
Tariff - operating in conflict	1	3		6	6	16
Taxi Cab - Flat Rate Zone	0	•		1	0	1
Taxicab - Failure to Arrive within 30 minutes of request	3	6	1	4	2	16
Taxicab - Failure to arrive within 5 minutes of a time call	1	1		4	1	7
Taxicab - Flat Rate Zone	4	2				6
Tavicab Maintain Pacarde (Jna Vaar		1				
Taxicab - Maintain Records One Year	1	1				1
Taxicab - Shortest Route	1	1		13	44	1 57
Taxicab - Shortest Route TNC	1	1		13	44 2	57
Taxicab - Shortest Route TNC TNC - Street Hail Statute	1	1		13	2	57 2
Taxicab - Shortest Route TNC TNC - Street Hail Statute TNC Driver minimum qualifications	1	1		13	2 5	57 2 5
Taxicab - Shortest Route TNC TNC - Street Hail Statute TNC Driver minimum qualifications TNC Not Medically Qualified	1	1		13	2	57 2 5 3
Taxicab - Shortest Route TNC TNC - Street Hail Statute TNC Driver minimum qualifications TNC Not Medically Qualified TNC Periodic Inspection (never done)	1	1			2 5 3	57 2 5
Taxicab - Shortest Route TNC TNC - Street Hail Statute TNC Driver minimum qualifications TNC Not Medically Qualified	1	1			2 5 3 1	57 2 5 3 2
Taxicab - Shortest Route TNC TNC - Street Hail Statute TNC Driver minimum qualifications TNC Not Medically Qualified TNC Periodic Inspection (never done) TNC Records upon request – 72 hours	1	1		1	2 5 3 1 2	57 2 5 3 2 2
Taxicab - Shortest Route TNC TNC - Street Hail Statute TNC Driver minimum qualifications TNC Not Medically Qualified TNC Periodic Inspection (never done) TNC Records upon request – 72 hours TNC Tires - tread grove pattern depth <4/32	1	2	2	1	2 5 3 1 2 11	57 2 5 3 2 2 12
Taxicab - Shortest Route TNC TNC - Street Hail Statute TNC Driver minimum qualifications TNC Not Medically Qualified TNC Periodic Inspection (never done) TNC Records upon request – 72 hours TNC Tires - tread grove pattern depth <4/32			2	1 1 11	2 5 3 1 2 11 20	57 2 5 3 2 2 12 31
Taxicab - Shortest RouteTNCTNC - Street Hail StatuteTNC - Street Hail StatuteTNC Driver minimum qualificationsTNC Not Medically QualifiedTNC Not Medically QualifiedTNC Periodic Inspection (never done)TNC Records upon request – 72 hoursTNC Tires - tread grove pattern depth <4/32	50	2		1 1 11 5	2 5 3 1 2 11 20 81	57 2 5 3 2 2 12 31 140 3 1
Taxicab - Shortest Route TNC TNC - Street Hail Statute TNC Driver minimum qualifications TNC Not Medically Qualified TNC Periodic Inspection (never done) TNC Records upon request – 72 hours TNC Tires - tread grove pattern depth <4/32	50 2 4		2	1 1 11 5	2 5 3 1 2 11 20 81	57 2 5 3 2 2 12 31 140 3 1 8
Taxicab - Shortest RouteTNCTNC - Street Hail StatuteTNC Driver minimum qualificationsTNC Driver minimum qualificationsTNC Not Medically QualifiedTNC Not Medically QualifiedTNC Periodic Inspection (never done)TNC Records upon request – 72 hoursTNC Tires - tread grove pattern depth <4/32	50 2	2		1 1 11 5	2 5 3 1 2 11 20 81	57 2 5 3 2 2 2 12 31 140 3 1 8 2
Taxicab - Shortest RouteTNCTNC - Street Hail StatuteTNC Driver minimum qualificationsTNC Driver minimum qualificationsTNC Not Medically QualifiedTNC Not Medically QualifiedTNC Periodic Inspection (never done)TNC Records upon request – 72 hoursTNC Tires - tread grove pattern depth <4/32	50 2 4	2		1 1 11 5	2 5 3 1 2 11 20 81 1 2	57 2 5 3 2 2 2 12 31 140 3 1 8 2 1
Taxicab - Shortest RouteTNCTNC - Street Hail StatuteTNC - Street Hail StatuteTNC Driver minimum qualificationsTNC Driver minimum qualificationsTNC Not Medically QualifiedTNC Periodic Inspection (never done)TNC Periodic Inspection (never done)TNC Records upon request – 72 hoursTNC Tires - tread grove pattern depth <4/32	50 2 4 2	2		1 11 5 1	2 5 3 1 2 11 20 81 1 2 5	57 2 5 3 2 2 2 12 31 140 3 1 8 2 1 5
Taxicab - Shortest RouteTNCTNC - Street Hail StatuteTNC Driver minimum qualificationsTNC Driver minimum qualificationsTNC Not Medically QualifiedTNC Not Medically QualifiedTNC Periodic Inspection (never done)TNC Records upon request – 72 hoursTNC Tires - tread grove pattern depth <4/32	50 2 4	2		1 1 11 5	2 5 3 1 2 11 20 81 1 2	57 2 5 3 2 2 2 12 31 140 3 1 8 2 1

-

-

Attachment A Decision No. R18-0968						
Proceeding No. 17R-0796TR						
Page 11 of 14						
Noncompliance-Charging, Collecting, or Retain	4					4
Notification - Signage					3	3
Sale of abandoned motor vehicle	2					2
Tow Authorization - permit	1					1
Tow Record/Invoice	24			1	14	39
Towing - Failure to disclose total amount of charges	1					1
Towing - Failure to notify witthin 30 responsible LE agency					1	1
Towing - Operating w/o Permit	2		1		3	6
Grand Total	469	37	79	107	323	1015

Attachment A Decision No. R18-0968 Proceeding No. 17R-0796TR Page 12 of 14

Info Requested by Commission – Motor Carrier Rules Decision R18-0375

10 (h) & (i) Vehicle Inspections

Vehicle Inspections				
FY 2013	1033			
FY 2014	1556			
FY 2015	1252			
FY 2016	821			
FY 2017	550			

Carriers - SCRs

FY 2013	244
FY 2014	445
FY 2015	337
FY 2016	189
FY 2017	114

10(k) (DVCR per type of regulated carrier – does not include TNCs – for TNCs see (I) below)			
Taxi DVCRs			
FY 2013	NOTE: DVCRs per type of carrier was not captured until 2014		
FY 2014	327 - NOTE: Numbers not captured by vehicle type until last 6 months of FY 14		
FY 2015	209		
FY 2016	101		
FY 2017	89		

Limousines DVCRs

FY 2013 NOTE: DVCRs per type of carrier was	s not captured until 2014
FY 2014 393 - NOTE: Numbers not captured by ve	hicle type until last 6 months of FY 14
FY 2015 480	
FY 2016 261	
FY 2017 138	

(Other carriers - includes all other part 2 and part 3 carriers)

FY 2013	NOTE: DVCRs per type of carrier was not captured until 2014
FY 2014	68 - NOTE: Numbers not captured by vehicle type until last 6 months of FY 14
FY 2015	217
FY 2016	79
FY 2017	27

Attachment A Decision No. R18-0968 Proceeding No. 17R-0796TR Page 13 of 14

10(I) – TNC DVCRs-Vehicle Inspections

FY 2014	0 (TNC enforcement did not begin until FY 15)
FY 2015	111
FY 2016	258
FY 2017	160

Attachment A Decision No. R18-0968 Proceeding No. 17R-0796TR Page 14 of 14

	FY17	FY16	FY15	FY14	FY13
Number of PUC Criminal Investigators	7.17	6.5	7.92	7.75	5.15